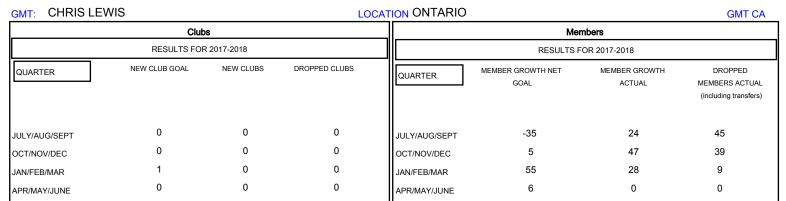
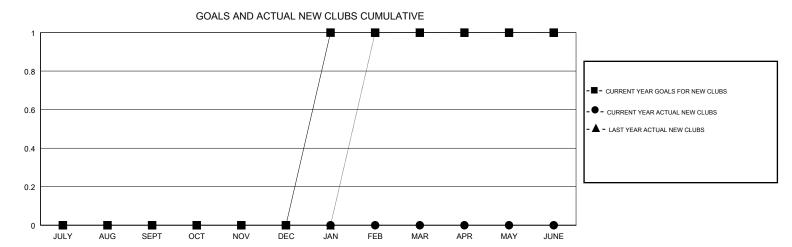


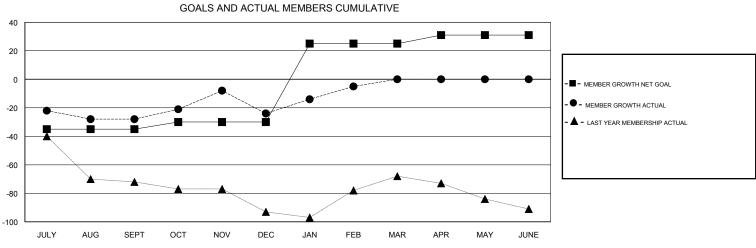
MONTHLY MEMBERSHIP PROGRESS REPORT

District A 15

Results as of: 02/28/2018







DROPPED CLUBS: 0 DROPPED MEMBERS		28 CLUBS OF 59 ADDED 1 OR MORE NEW MEMBERS	GENDER DISTRIBUTION MALE 1,100 (74.42%) FEMALE 378 (25.58%) Women Percentage Fiscal Year Goal: 28%	
DECEASED	9	CLICK HERE FOR CUMULATIVE MEMBERSHIP DATA	TOTAL FAMILY UNIT MEMBERS	170
CLUB CANCELLED	0		FAMILY MEMBERS PAYING HALF	86
OTHER	84		DUES	00
TOTAL	93			